

# **Technical Data**

July 2013

MTU CGT Stam 12V 2000 G85 TD HCI 634	CGT Stamford	Generator Model:	BCMU 740P-60 T2/F
		Generator Model:	BCMU 800S-60 T2/F

CO 11-	0 Dhaaa	Power Factor	Emissions
60 Hz	3-Phase	Cos Φ = 0.8	EPA Tier 2 Flex Certified

RATINGS	PRIME POWER (PRP)		STANDBY POWER (LTP)			
NATINGS	BCMU 740P-60 T2		BCMU 800S-60 T2			
Voltage	kVA	kWe	kVA	kWe	Amps	
440/254	925	740	1000	800	1312	
220/127	925	740	1000	800	2406	
254/127	925	740	1000	800	2624	

#### Definition of Ratings & Reference Conditions


**Prime Power (PRP)** is the nominal output continuously available, where the average load (variable) does not exceed 75% of the prime power rating. 10% overload is available for a maximum of 1 hour in 12 hours of operation.

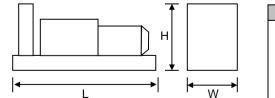
**Standby Power (LTP)** is the maximum output available, for up to 500 hours per year, where the average load does not exceed 85% of the standby power rating. No overload is available.

Standard Reference Conditions: air inlet temperature 25°C (77°F), barometric pressure 100kPa, [100m (328ft) altitude], 30% relative humidity.

**Note:** The above ratings may be subject to derate at different operating conditions. Please see the Derate Guidelines on the Broadcrown website.

All power ratings and reference conditions in accordance with ISO 8528-1 and ISO 3046-1.





Overall Di	mensions & Weights - Open Set
	Length (L) = 4435mm [175in]
	Width (W) = 2062mm [81in]
	Height (H) = 2111mm [83in]
1	Dry Weight (inc oil) = 5875kg [12952/b]
	Operating Weight = 6450kg [14220lb]

	Typical Open Generator Sound Pressure Level at 1m, Free Field (dB)							
Overall dBA	63 Hz	125 Hz	250 Hz	500 Hz	1000 Hz	2000 Hz	4000 Hz	8000 Hz
ТВА	TBA	ТВА	TBA	ТВА	TBA	TBA	TBA	TBA

All designs and specifications subject to change without notice

Broadcrown Ltd, Airfield Industrial Estate, Hixon, Stafford, Staffs ST18 0PF, England tel: +44 (0) 1889 272200, fax: +44 (0) 1889 272220, email: info@broadcrown.co.uk www.broadcrown.com



### BCMU 740P-60 T2/F BCMU 800S-60 T2/F

July 2013

#### **ENGINE & COOLING SYSTEM**

### MTU 12V 2000 G85 TD

Π		SI Units	[US Units]	PRIME	STANDBY
-	Engine Speed	r/min	[rpm]	18	300
ce	Gross Power	kWm	[bhp]	810 [1086]	891 [1195]
Performance	Fan Power	kWm	[bhp]	43 [57.7]	43 [57.7]
forn	Net Power	kWm	[bhp]	767 [1029]	848 [1137]
ber	Emissions Certification			T	2/F
	Altitude Capability	m	[ft.]	400 [1312]	400 [1312]
F	Cylinders / Type			12 cvl / Vee f	form / 4-stroke
-	Aspiration / Charge Cooling				ed / Air to Air
ā	Governing / Engine Management			0	overnor/ECU/CANBus
General	Bore / Stroke	mm	[in.]		[5.12 / 5.9]
Ğ	Cubic Capacity	litres	[:".] [cu.in.]		[1457]
_	BMEP	kPa	[psi]	2260 [328]	2486 [361]
-	DIVIEF	кга	[psi]	2200 [320]	2400 [301]
	Fuel Consumption at 100% Power	litres/h	[gal/h]	198.5 <i>[52.4]</i>	218.3 [57.7]
_	Fuel Consumption at 75% Power	litres/h	[gal/h]	149.6 [39.5]	164.5 [43.5]
Fuel	Fuel Consumption at 50% Power	litres/h	[gal/h]	101.1 [26.7]	111.2 [29.4]
	Total fuel flow	litres/h	[gal/h]	480	[127]
	Standard Fuel Tank Capacity	litres	[gal]	TBA	TBA
	Engine Air Flow	m³/s	[cfm]	1.05 [2225]	1.1 [2331]
Air	Maximum Air Intake Restriction (used filter)	kPa	[inWG]	6.25	
	Exhaust Gas Flow	m³/s	[cfm]	2.7 [5721]	2.9 [6145]
Exhaust	Exhaust Gas Temperature	°C	[°F]	565 [1049]	580 [1076]
kha	Maximum Exhaust Back Pressure	kPa	[inWG]		[34]
ш-	Typical Exhaust Pipe Diameter	mm	[in.]	250	[10]
-		2/		40	[201.40]
_	Radiator Cooling Air Flow	m³/s	[cfm]		[38140]
Ð	Max Restriction to Cooling Air Flow	Pa	[inWG]		[0.8]
Cooling	Max Radiator Air-On Temperature	°C	[°F]		[118]
ပိ	Maximum Coolant Temperature	°C	[°F]	105	
-	Coolant Capacity - Engine Only	litres	[gal]	8.5	
	Total Coolant Capacity	litres	[gal]	25	[6.6]
	Total Oil Capacity incl Filters	litres	[gal]	12	[3.2]
Ö	Typical Oil Pressure at Rated Speed	kPa	[psi]	650	[94]
_	Typical Oil Consumption (>250hrs Operation)	litres/h	[pt/h]	1.04	[1.1]
<u>_</u>	Heat Rejection to Engine Cooling Water	kW	[btu/min]	310 [17645]	345 [19637]
Thermal	Heat Rejection to Charge Cooler	kW	[btu/min]	215 [12238]	240 [13661]
The	Heat Radiated From Engine (Typical)	kW	[btu/min]	40 [2277]	40 [2277]
$\vdash$			V		
Elec	Electrical System Voltage		v		24 BA
ш	Battery Type		A		BA BA
	Battery Capacity SAE CCA		м	I	

#### ALTERNATOR

#### CGT STAMFORD HCI 634

		SI Units	[US Units]	PRIME	STANDBY		
	Manufacturer			Cummins Generator Technologies - STAMFC			
	Model (may vary with voltage)			HCI 634 G	HCI 634 G		
~	Operating Temperature	°C	[°F]	40 [104]	27 [81]		
Data	Coupling / No. of Bearings			Direct / Single Bearing			
	Phase / Poles / Winding Type			3-Phase / 4-Pole / Winding 311			
neral	Power Factor			Cos	Þ = 0.8		
Ger	Excitation			Separately ex	cited by PMG		
Ŭ	Insulation System			Cla	ss H		
	AVR Type			MX 321			
	Voltage Regulation			± 0.5%			
				All designs and specifications	s subject to change without notice		

Broadcrown Ltd, Airfield Industrial Estate, Hixon, Stafford, Staffs ST18 0PF, England tel: +44 (0) 1889 272200, fax: +44 (0) 1889 272220, email: info@broadcrown.co.uk www.broadcrown.com

#### CALL US TODAY 1-888-POWER-58



## BCMU 740P-60 T2/F BCMU 800S-60 T2/F

#### STANDARD CONTROL SYSTEM

#### BC 7310 Digital Auto Start

July 2013

٢

1

The standard control system for this model is BC 7310 (photo), based on the Deep Sea Electronics DSE7310 Digital Auto Start controller.

This provides for the manual and automatic remote start of the generator, together with full CANBus implementation for the control and protection of the engine via the ECU. LCD digital display of :

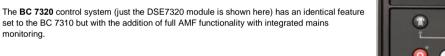
- · Coolant temperature with high temperature alarm and shutdown
- · Oil pressure with low pressure alarm and shutdown
- · Oil temperature, engine operating hours, battery charge volts and amps
- Volts, with Under/Over Volts protection
- Amps, with Over Current protection
- Frequency, kW, kVA, Power Factor

Also featuring :

monitoring.

- Full RS485 Telemetry implementation · Automatic cool-down timer function
- Emergency Stop button
- · Ample auxiliary inputs/outputs for optional features
- Optional (shown) battery charger and door mounted illuminated switch.

#### CONTROL SYSTEM OPTIONS







Finally, BC 8610 & BC 8620 control systems provide the same features as BC 7310 & BC 7320 respectively, plus :

BC 8610 - Set-to-Set Synchronisation

 BC 8620 - Single Set-to-Mains Supply Synchronisation with integrated mains monitoring

For Multi Set-to-Mains synchronisation, each set requires BC 8610 with the addition of one mains monitoring panel BC 8660 (not illustrated). See the Synchronisation Guidelines for further details.

All designs and specifications subject to change without notice

Broadcrown Ltd, Airfield Industrial Estate, Hixon, Stafford, Staffs ST18 0PF, England tel: +44 (0) 1889 272200, fax: +44 (0) 1889 272220, email: info@broadcrown.co.uk www.broadcrown.com

**CALL US TODAY** 1-888-POWER-58

SHOP ONLINE www.genpowerusa.com/brands/MTU-Generators